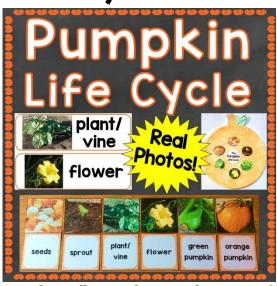
Thank you for downloading this free product. If you have any problems or questions please email me at <a href="mailto:lessonsforlittleones@gmail.com">lessonsforlittleones@gmail.com</a>.

#### You may also like these coordinating resources:

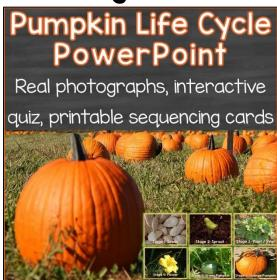


Word wall cards, poster, craft, sequencing cards w/vocabulary cards, cut & paste



BEST VALUE! Get both in a money-saving bundle!

CLICK HERE!



Interactive PowerPoint & quiz, engaging life cycle Boom Cards
CLICK HERE

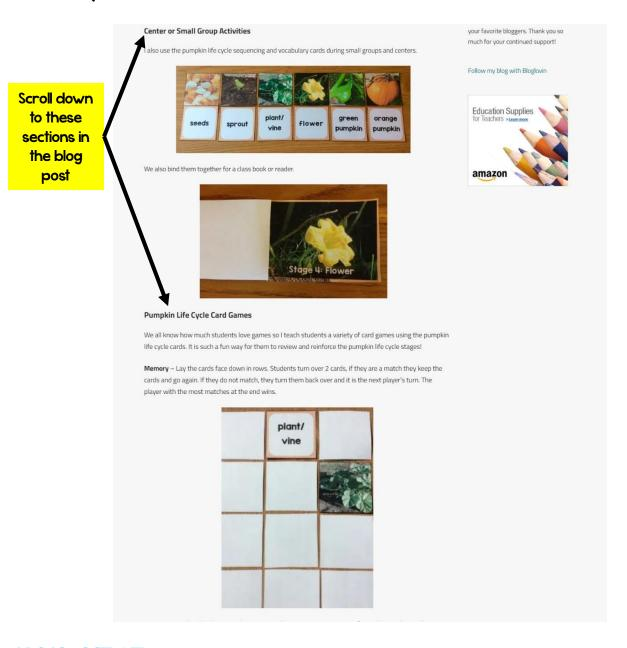


Hands-on, engaging science experiments & STEM challenges.

**CLICK HERE** 

#### Ideas for Using the Pumpkin Life Cycle Cards

Visit this <u>blog post</u> (<u>How to Make the Pumpkin Life Cycle Meaningful & Fun for Students</u>) and scroll down about half way to the "Center or Small Group Activities" and "Pumpkin Life Cycle Card Games" sections to find a number of ways to use these printable cards with your students.



**CLICK HERE** to visit the blog post.

# I've included 2 sets of pumpkin life cycle cards.

Set I (page 4) has the pumpkin life cycle stages printed directly on the pictures.

Set 2 (pages 5-6) has plain pictures with no writing and the life cycle stages on separate cards.

Print the set of your choice. Enjoy!















© 2018 Lessons for Little Ones by Tina O'Block



sprout

plant/ vine

flower

green pumpkin

orange pumpkin

### Terms of Use

Thank you for purchasing this product! If you have any questions or experience any problems please email lessonsforlittleones@gmail.com.

#### You may:

- •Use this item for your own personal or classroom use. This includes printing copies for use in your classroom by your students.
- Purchase additional licenses for others at a discount.
- Blog or post on social media about the use of the product sharing the COVER PAGE ONLY and you must provide a link for purchase to our store.

#### You may not:

- •Copy or give this item to others.
- Every page of this document is copyrighted. You may not remove the copyright.
- Post this document or any part of it online, including websites, classroom websites, or district websites. Uploading this document to the internet is strictly prohibited.
- •Benefit financially from this resource in any way.
- Copy or modify any part of this document.
- Offer this document or any part of this document to others for free or for sale.

## credits

Created by Tina O'Block, <u>Lessons for Little Ones</u>



Clip art by Scrappin' Doodles



Fonts by KG Fonts

#### connect with me:











